



MM-400 Series MM-Type

_P4-5

MM-800 Series MM-Type

_P6-7

MM-400/800 Series U-Type

8

MM-400/800 Specifications

_▶10-11

MM-200 Series

_P12-13

Stages

_P14-15

Accessories

_P16-22

System/Dimensional Diagrams

▶23-25

Nikon Measuring Microscopes

MM Series

Innovative measuring microscopes designed for industrial measurement and image analysis.

- Greater accuracy
- Digital imaging and vision processing metrology
- Stage sizes to handle larger stages for increased sample handling
- Non-contact Z-height measurements
- Coordination with data processing systems



Focused on high-precision and easy operability, a wide range of MM products are available.

		Basic Model MM-400	Large-Stage Model MM-800	Compact Model MM-200
	50×50 mm / 5 kg	✓	✓	✓
	100×100 mm / 15 kg	✓	✓	-
Stage Size/ Loading	150×100 mm / 15 kg	✓	✓	_
Capacity	200×150 mm / 20 kg	-	✓	_
	250×150 mm / 20 kg	-	✓	_
	300×200 mm / 20 kg	_	✓	_
Maximum Sa	mple Height	150 mm	200 mm	110 mm
Optical	Monocular	✓	_	✓
Head	Binocular	✓	✓	_
V V 7	2-axis	✓	✓	✓
X-Y-Z	3-axis	✓	✓	_
CCD		✓	✓	√ *
Obj. Magnific	ation	1×/3×/5×/10×/	/20×/50×/100×	1×/3×/5×/10×

*For C-mount video head only

✓: Available / —: Not available





MM-400 Series MM-Type











Function Icons



Focusing Aid

The Focusing Aid (FA) ensures accurate Z-axis focusing.



Universal Epi-illuminator Focusing Aid

A universal epi-illuminator with Focusing Aid (FA) mechanism.



Monocular Optical Head

For applications where cost performance is priority.



Variable Magnification

Two objective lenses can be attached, making magnification changeover easy.



Universal Epi-illuminator



Z-axis Motorized Motion

A dedicated controller provides easy and accurate up/down movements.



Dual Side Coarse/Fine Focus

Coarse/fine focus knobs are on



Built-in Z-axis Linear Scale

Z-axis reading is possible for non-contact height measurement.



Trinocular Optical Head

Ideal for configuration with photomicrography equipment.







LED Illuminator

A high-intensity white LED illuminator for brightfield use.

MM-800 Series MM-Type











Function Icons

Built-in Z-axis Linear Scale

non-contact height measurement.

Z-axis reading is possible for



Focusing Aid

The Focusing Aid (FA) ensures accurate Z-axis focusing.



Universal Epi-illuminator Focusing Aid

A universal epi-illuminator with Focusing Aid (FA) mechanism.





Monocular Optical Head

For applications where cost performance is priority.



Variable Magnification

Two objective lenses can be attached, making magnification changeover easy.



Universal Epi-illuminator

Supports a wide range of applications



Z-axis Motorized Motion

A dedicated controller provides easy and accurate up/down movements.



Dual Side Coarse/Fine Focus

Coarse/fine focus knobs are on both sides.




LED Illuminator

A high-intensity white LED illuminator for brightfield use.

MM-400/800 Series U-Type





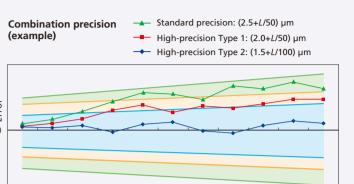
MM Series High-Precision Type

Nikon offers high-precision type measuring microscopes for customers who need higher precision. Type 1 is calibrated by a certified engineer for customer site. Type 2 (available only for MM-800) is calibrated with high-precision stage at Nikon factory before shipment.

Accuracy (with MM main body)	Stage
• 1.5+L/100 µm (Type 2)*1*2	PS 12x8C, PS 10x6B, PS 8x6B
• 2.0+L/50 µm (Type 1)*2 • 2.5+L/50 µm (Standard Type; calibration data included)	PS 12x8C, PS 10x6B, PS 8x6B, PS 6x4B, PS 4x4B, PS 2x2B

To ensure accuracy, both types require a temperature controlled room.
*1 Type 2 requires objective lens higher that 10x and vibration isolation table.


*2 Please contact Nikon for details regarding Type 1 and Type 2.




Travel distance



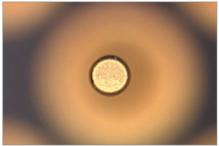
Plastic Gear Teeth with Smaller Module




Laser AF Tracking on FPC




Black Injection Molding Parts - Connector



PGA - Insertion Pin



Connector - Housing Inside



Function Icons

Built-in Z-axis Linear Scale

Z-axis reading is possible for

non-contact height measurement.



Focusing Aid

accurate Z-axis focusing.





Ideal for configuration with photomicrography equipment.



Universal Epi-illuminator Focusing Aid

A universal epi-illuminator with Focusing Aid (FA) mechanism.



Monocular Optical Head

For applications where cost performance is priority.



Variable Magnification

Two objective lenses can be attached, making magnification changeover easy.



Universal Epi-illuminator

Supports a wide range of



Z-axis Motorized Motion

A dedicated controller provides easy and accurate up/down movements.

A high-intensity white LED

illuminator for brightfield use.

LED Illuminator



Dual Side Coarse/Fine Focus

Coarse/fine focus knobs are on



MM-400/800 Specifications

MM-400 Series

Туре		MM-400	MM-400/S	MM-400/L	MM-400/SL	MM-400/LM	MM-400/LV	MM-400/LVFA	MM-400/U	MM-400/SU	MM-400/LU	MM-400/SLU	MM-400/LMU
Z-axis movement				anual se/fine focus knob)		Motorized (max. speed: 10 mm/sec)	Manual (dual side co	oarse/fine focus knob)		Manual (dual side co	parse/fine focus knob)		Motorized (max. speed: 10 mm/sec)
MM contoller backpack interface		Built-in	_	Built-in	_	Built-in		_	Built-in	_	Built-in	_	Built-in
Optical head		Monocular optical hea	ad, Trinocular optical head	Monocular optical he	ead, Trinocular optical head, Trin	ocular optical FA head		Variable magnification optical head, Variable magnification optical FA head C-TB binocular tube, LV-TI3 trinocular eyepiece tube, LV-TT2 tilting trinocular eyepiece tube (w		nocular eyepiece tube (with	n built-in reticle)		
Z-axis linear scal	linear scale — Built-in			-	_		_		Built-in				
Eyepiece inclinat	piece inclination angle 25°		2	25°		_							
Eyepiece MM Eyepiece for Monocular opt		optical head, CFWN10x (Field No	. 20) for Trinocular optical head			ular optical head, CFWN10x inocular optical head		CFI10x (F	Field No. 22), CFI10x CM (Fie	eld No. 22)			
Objective				Measuring microscope objective	25			on: 1x, 3x, 5x, 10x 5x, 10x, 20x, 50x, 100x	Cl	CFI60-2 TU Plan Fluor EPI series, CFI60-2 TU Plan Fluor BD series, CFI60 L Plan EPI CR series			series
Stage				PS 6x4B, PS 4x4B, PS 2x2B					PS 6x4B, PS 4x4B, PS 2x2B				
	Diascopic		LED diascopic illuminator (standard), 12V-50W halogen light source (option)*1						LED diascopic illuminat	or (standard), 12V-50W halog	gen light source (option)*		
Light source	Episcopic			LED episcopic illuminator			LED episcop	oic illuminator	White LED illuminator LV-EPI LED, Universal epi-illuminator LV-U EPI2*1, Universal epi-illuminator U-EPI*1, Universal epi-illuminator with Focusing Aid LV-U EPI FA¹, MM-LL LED Lamphouse (option for LV-U EPI and LV-U EPI2)*1				
Maximum samp	le height		150 mm							150 mm			
Dimensions (W x	(DxH)			300 x 600 x 638 mm						300 x 600 x 638 mm			
Weight (approx.)				50 kg						50 kg			

^{*1} TI-PS100W power supply is required

MM-800 Series

Туре		MM-800	MM-800/S	MM-800/L	MM-800/SL	MM-800/LM	MM-800/LV	MM-800/LVFA	MM-800/U	MM-800/SU	MM-800/LU	MM-800/SLU	MM-800/LMU
Z-axis movement				nual e/fine focus knob)		Motorized (max. speed: 10 mm/sec)	Manual (dual side coa	arse/fine focus knob)		Manual (dual side co	parse/fine focus knob)		Motorized (max. speed: 10 mm/sec)
MM contoller backpack interface		Built-in	_	Built-in	_	Built-in	_	-	Built-in	_	Built-in	_	Built-in
Optical head		Monocular optical hea	d, Trinocular optical head	Monocular optical h	ead, Trinocular optical head, Trin	ocular optical FA head	Variable magnification magnification o		C-TB binocu	C-TB binocular tube, LV-TI3 trinocular eyepiece tube, LV-TT2 tilting trinocular eyepiece tube (with built-in reticle		built-in reticle)	
Z-axis linear sca	le	— Built-in		_	-		_		Built-in				
Eyepiece inclina	tion angle	25°		25	0		_						
Eyepiece		MM Eyepiece for Monocular optical head, CFWN10x (Field No. 20) for Trinocular optical head		MM Eyepiece for Monocula (Field No. 20) for Trin			CFI10x (Field No. 22), CFI10x CM (Field No. 22)						
Objective				Measuring microscope objective	25		Low magnification High magnification: 5x		CFI60-2 TU Plan Fluor EPI series, CFI60-2 TU Plan Fluor BD series, CFI60 L Plan EPI CR series				eries
Stage			PS 12x8C, PS	10x6B, PS 8x6B, PS 6x4B, PS 4x	4B, PS 2x2B* ²				PS 12x8C, PS	PS 12x8C, PS 10x6B, PS 8x6B, PS 6x4B, PS 4x4B, PS 2x2B*2			
	Diascopic		LED diascopic illumina	tor (standard), 12V-50W haloge	n light source (option)*1				LED diascopic illuminate	or (standard), 12V-50W halog	en light source (option)*1		
Light source	Episcopic	LED episcopic illuminator			White LED illuminator LV-EPI LED, Universal epi-illuminator LV-U EPI2*1, Universal epi-illuminator U-EPI*1, Universal epi-illuminator with Focusing Aid LV-U EPI FA, MM-LL LED Lamphouse (option for LV-U EPI and LV-U EPI2)*1					LV-U EPI FA,			
Maximum samp	le height		200 mm				200 mm						
Dimensions (W x D x H)				385 x 785 x 725 mm						385 x 785 x 725 mm			
Weight (approx.)				72 kg						72 kg			

^{*1} TI-PS100W power supply is required
*2 For PS 6x4B stages or smaller, a stage adapter is required

MM-200



Compact, light, precise and easy to use measuring microscope for dimensioning and tolerancing



Shortens measurement time with its builtin 50×50 mm stage and rotating table.



Built-in light sources are all long-life white LEDs. The optional LED ring light enhances edge observation with the use of an oblique illumination angle.



Features a space-saving design with a footprint equivalent to an A3 size sheet, or $420 \times 297 \text{ mm}^*$.

*Value does not include handles

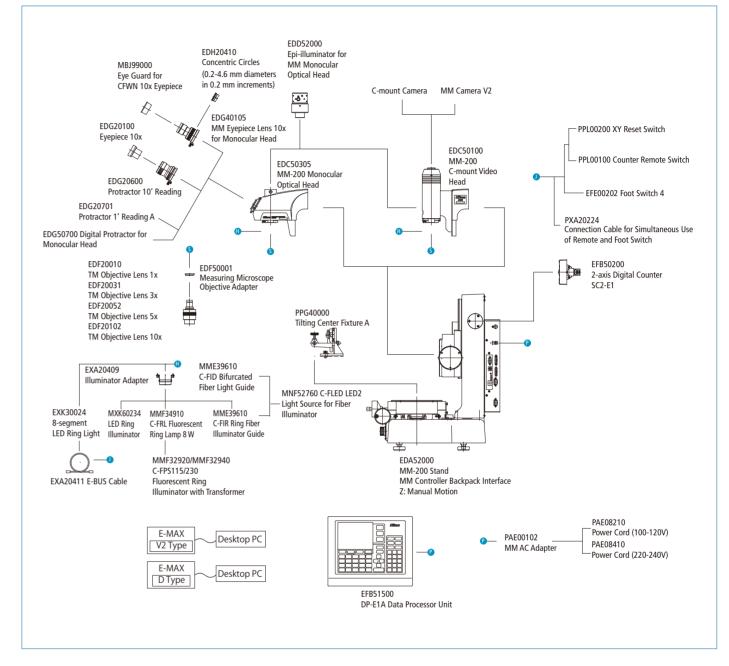
E-MAX set

Combine digital camera with E-MAX software for advanced edge detection.



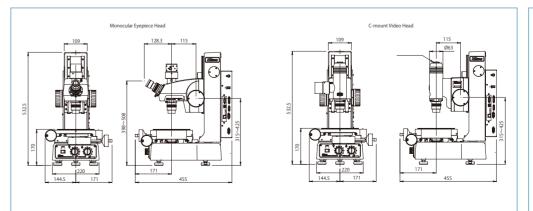
Туре	Monocular Eyepiece Tube Type	C-mount Video Head Type					
Optical head	MM-200 monocular optical head	C-mount video head for MM-200					
XYZ stroke	50 x 50 x 110 mm						
Stage accuracy	2.5 + <i>U</i> 50 μm (with LEC), 3 + <i>U</i> 50 μ	um (L = measurement length in mm)					
Scale resolution	0.01 / 0.1(default) / 1 / 10 μm						
Max. loading weight	2 kg for guaranteed accuracy, 5 kg for operation						
Magnification accuracy	0.1 %						
Objective lenses (WD)		x (75.5 mm) x (64 mm), 10x (48 mm)					
Light sources	Standard: diascopic/episcopic (white LED) Optional: 8-segmented ring light (white LED)						
Dimensions & weight	316 x 455 x 533 mm (W x D x H), 40 kg						
Input voltage range	100 - 240 V (Max. 1.8 A)						

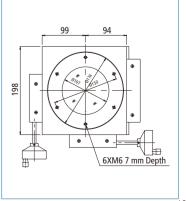
MM-200 System Diagram



MM-200 Dimensional Diagram

Unit: mm

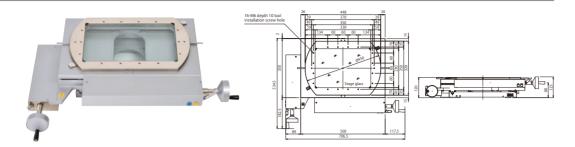




Stages

Stages for MM-800 series



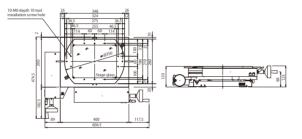


PS 10x6B Stage



PS 8x6B Stage

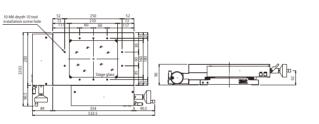




Stages for MM-400 series

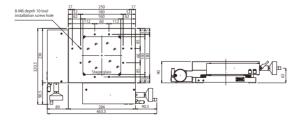
PS 6x4B Stage





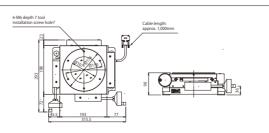
PS 4x4B Stage





PS 2x2B Stage





Stage specifications

Туре	Surface area	Stage glass dimensions	Stroke	Reading method	Min. reading	Rotation range	Tool installation screw hall	Loading capacity	Weight (approx.)
PS 12x8C	448 x 320 mm	330 x 230 mm	300 x 200 mm			±3° (Swivel plate)	16-M6 depth 10	20 kg	67 kg
PS 10x6B	398 x 260 mm	305 x 190 mm	250 x 150 mm				12-M6 depth 10		52 kg
PS 8x6B	348 x 260 mm	255 x 190 mm	200 x 150 mm				10-M6 depth 10		49 kg
PS 6x4B	350 x 230 mm	210 x 160 mm	150 x 100 mm	Linear encoder	0.0001 mm	_	10-M6 depth 10	- 15 kg	27.5 kg
PS 4x4B	284 x 230 mm	160 x 160 mm	100 x 100 mm				8-M6 depth 10		23.5 kg
PS 2x2B	ø174 mm	ø107 mm	50 x 50 mm			360°	6-M6 depth 7	5 kg	15.5 kg

Stage Accessories

Stage Adapter

Used to mount PS 6x4B, PS 4x4B, or PS 2x2B stages to MM-800.

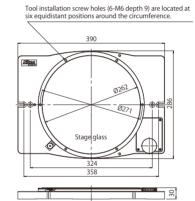


Rotating Tables

Used to rotate the sample and align it in the direction to which the stage moves.

Rotating Table Type 4 For PS 12x8C*, PS 10x6B, PS 8x6B

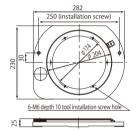




*When using rotating table type 4, stage stroke is limited for X and Y axis.

Rotating Table Type 3 For PS 6x4B, PS 4x4B





Rotating table specifications

	Table size Glass		Rotation range	Tool installation screw hole	Weight (approx.)
Rotating table type 4	ø282 mm	ø262 mm	360° (uncalibrated)	6-M6 depth 9	8 kg
Rotating table type 3	ø204 mm	ø165 mm	360° (uncalibrated)	6-M6 depth 10	5 kg

Tilting Center Fixture A

Used to hold machined samples for MM-200, PS 2x2B, and Rotating Table Type 3.



Max. sample diameter and length when held level	Center height	Tilting angle	Weight (approx.)
ø68 x 120 mm	45 mm	10° (in 1° increment)	2.2 kg

Large Stage Adjustment Knob

Enables fine adjustment of swivel plate rotation for PS 12x8C, PS 10x6B and PS 8x6B.



Accessories

E-Max Series

FOV Measurement with advanced digital image processing technology

Combined with the V2 digital camera. E-MAX series software provides various advanced measurements and processing functions, ranging from 2D data processing and image measurement, to data storage. Automated edge detection with sub-pixel Larger icons support touch screen processing enables more precise and repeatable measurement. Finer video images and fast image 13.4595 transfer with Nikon's innovative image processing technologies 5.1995 SE Z 5.3250 **Navigation function** 0 0 0 (00) Actual Nominal Upper Tol Lower Tol Error Judge 00000000 ** Input Edge ** OK ** Remove ** Cancel ** Current Pos ** Hide Calpe *** Universal C ** Move to Cen ** inch ** nm *** Carte Mid-Point Line Cricle Pt-Pt-Dist, Pt-Pt-Heigh Line-Line I Set Avis Set Origin Set Origin Chart SetS Interactive operation wizards

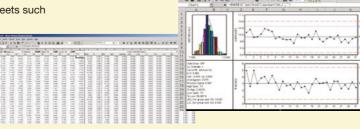


Functions provided by each set

	V2 set	D set
Data processing	/	/
Navigation during replay	1	1
Live video monitoring	1	-
Chart measurement	✓	-
Automated video edge detection	1	_

DDE (Dynamic Data Exchange) Function

Measured data can be immediately transferred to spreadsheets such as Microsoft Excel®, making real-time SPC analysis possible.



DP-E1A

Data Processor with improved accuracy and ease of use

Effectively used in combination with a measuring microscope/profile projector, the DP-E1A quickly calculates geometrical features with simple and interactive operations. Measurement results are automatically memorized as teaching steps and can be easily used as a measurement routine.

Simple & interactive operation

Feature Oriented Operation allows the user to conduct measurements by following the graphics, providing a seamless measuring environment. Measurement results are automatically memorized as teaching steps and can be easily used as a measurement routine.

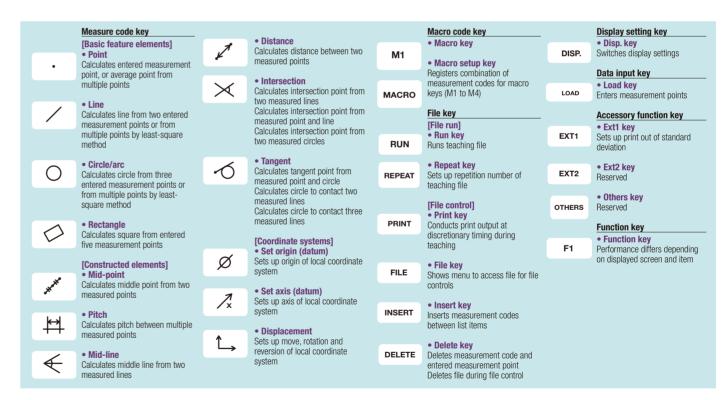
GD&T compliance

Geometric Dimensioning & Tolerancing defined by the ANSI Y 14.5M Specification is supported. In addition to Location Tolerancing such as True Position, MMC and LMC, determination of Form, Orientation and Runout can be conducted interactively.

Multi-language support

English, German, Japanese and various other Asian and European languages are supported.







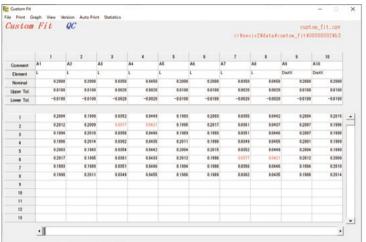
Accessories

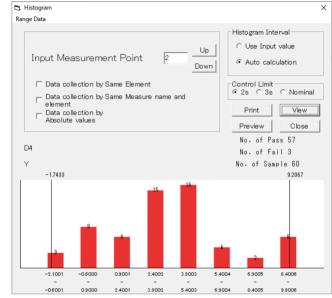
Application Software for Measurement Support/Data Processing System

Custom Fit QC: Report and chart generating

Suitable for lot control of inspection data such as maximum value, minimum value, range, standard deviation, and process capability index.

- Customization of inspection result sheets are possible, in addition to the 10 standard sheets
- BMP and JPEG files can be pasted onto the inspection result sheets
- Graphs can be automatically generated
- Displays are adjustable between degree/minute/second
- Easy to generate histograms, X-R control charts, and scatter diagrams





Custom Create: Direct link to Excel worksheets

Measurement data from counters and/or data processors can be transferred directly to Excel sheets. Multiple worksheets can be transferred at once, achieving efficient measurements.

- Compatible measuring instruments: MM-400/800 series, DP-E1A, V-20B, V-12B
- Allows data transfer to customized inspection-result sheet
- 3 standard inspection result sheets are available



Operating environment: Windows®7 or Windows®10 Microsoft Excel® 2003 or later Required memory: 512MB (min) Codevelopment: Aria Co., Ltd.

Counters

3-Axis/2-Axis Counters

The display unit can be mounted on either side of the main body. Counters can be connected with data processors and digital printers via the RS-232C port.





3-axis counter

2-axis counter

XY Reset Switch

Can be attached to the main body to easily reset values while using the stage.





X-axis

Counter Remote Switch

Enables remote control of the counter's RESET and SEND.



Digital Thermal Printer TSP700II

Connect to the MM-400/800 control box to print out values from the counter.



Calibration Scale 300mm

Used to calibrate feeding accuracy of stage up to 300mm. The scale is made of low expansion glass to minimize thermal error. Both 10mm-interval sensor patterns and calibrations are provided. Accuracy: Within 1µm against compensation values.



Vibration Isolation Table

Provides a stable, even surface by reducing floor vibrations. Compatible with measuring microscopes, data processing systems, external light modulators, and computers.

	MM-400/800
Installation part (W x D)	450 x 689 mm
Dimensions (W x D x H)	1058 x 689 x 751 mm



Foot Switch

Used to send load command to DP-E1A. Frees both hands to enhance measurement efficiency.



Objectives 1x, 3x, 5x, 10x, 20x, 50x, 100x

These compact objectives feature long working distance and excellent resolution. Almost all have the same parfocal distances and come with lens adapters for quick and easy replacement.

• 3x objective is included with the measuring microscope

Magnification	1x	3x	5x	10x	20x	50x	100x
WD (mm)	79	75	64	49	20	15	4



Direct C-mount Adapter

Used to install C-mount camera on the measuring microscope.

• LV-TV tube is required



Protractor Eyepieces (for MM Type only)

Note: Monocular adapter is required when using these eyepieces with trinocular tubes

Digital Protractor Eyepiece*

Rotate crosshairs in the viewfield to measure angles.

Display unit: 1 minute, 10 minutes *Not available for S and SL models



1-Minute Reading Eyepiece

Viewfield includes crosshairs and 60° lines. Angle indexes are read by appropriate microscopes.

Measuring range: 360°



10-Minute Reading Eyepiece

Viewfield includes crosshairs and angle indexes. When the knurled ring at the lower section of the eyepiece tube is turned, the crosshairs and the vernier both rotate 180°.



Illuminators

8-Segment LED Ring Light Enables illumination from eight directions.

- Can be used with MM-400/800 and E-MAX
- RS-232C cable comes standard
- E-BUS cable is required to control with E-MAX



Fiber-optics Illuminator Set

Offers easily adjustable brightness. The ring fiber illuminator minimizes shadows caused by any unevenness on the sample surface. The bifurcated



fiber enables illumination from two directions.

- Cannot be used with metallurgical microscope objectives
- Cannot be mounted when using 20x, 50x and 100x measuring microscope objectives

Ring Illuminator Adapter

Can be used to mount fiber-optic, fluorescent lamp, and LED ring illuminator.

• Cannot be mounted with 8-segment LED Ring Light



LED Ring Illuminator

Ideal for use in a production environment as LEDs have long product life. Uses white LEDs with a variable intensity control and constant

- Cannot be used with metallurgical microscope objectives
- Cannot be mounted when 20x, 50x and 100x measuring microscope objectives are used

High-performance Objective Lenses

Standard objective lenses

CFI60-2 TU Plan Fluor Series

Suitable for various research, analysis, and examination needs, while maintaining Nikon's commitment to high NA and long working distance. Offering high resolution and ease of use, these objectives can be used for brightfield, darkfield, simple polarizing, DIC and UV epifluorescence observations.











Objective lenses with correction ring

CFI60 L Plan EPI CR Series

Objectives for use with thin cover-glass used in liquid crystal displays and highly integrated, dense devices. Coverglass correction can be continuously made from 0mm up to 1.2mm (0-0.7mm and 0.6-1.3mm for 100x). The 100x objective lens offers 0.85 high NA, while enabling highcontrast imaging of cells and patterns without being affected by the coverglass.










L Plan EPI CR series of objective lenses with correction ring



Without correction (50x)

CFI60/CFI60-2 Series

Brightfield

Туре	Magnification	NA	W.D. (mm)
L Plan EPI	2.5x	0.075	8.8
T Plan EPI	1x	0.03	4.0
I FIAII EFI	2.5x	0.075	6.5
	5x	0.15	23.5
	10x	0.30	17.5
TU Plan Fluor EPI	20x	0.45	4.5
	50x	0.80	1.0
	100x	0.90	1.0
	20x	0.40	19.0
TU Plan EPI ELWD	50x	0.60	11.0
	100x	0.80	4.5
	10x	0.20	37.0
T Plan EPI SLWD	20x	0.30	30.0
I FIAII EFI SLWD	50x	0.40	22.0
	100x	0.60	10.0
·	50x	0.80	2.0
TU Plan Apo EPI	100x	0.90	2.0
	150x	0.90	1.5

Brightfield/Darkfield

Туре	Magnification	NA	W.D. (mm)		
	5x	0.15	18.0		
	10x	0.30	15.0		
TU Plan Fluor BD	20x	0.45	4.5		
	50x	0.80	1.0		
	100x	0.90	1.0		
	20x	0.40	19.0		
TU Plan BD ELWD	50x	0.60	11.0		
	100x	0.80	4.5		
	50x	0.80	2.0		
TU Plan Apo BD	100x	0.90	2.0		
	150x	0.90	1.5		

With correction mechanism

Туре	Magnification	NA	W.D. (mm)	Glass thickness correction range (mm)
CFI L Plan EPI CR	20x	0.45	10.9-10.0	0-1.2
CFI L Plan EPI CR	50x	0.7	3.9-3.0	0-1.2
CFI L Plan EPI CRA	100x	0.85	1.2-0.85	0-0.7
CFI L Plan EPI CRB	100x	0.85	1.3-0.95	0.6-1.3

Tilting trinocular eyepiece tube

The LV-TT2 tilting trinocular eyepiece tube with built-in reticle offers comfort to all users, regardless of their viewing positions. The optical path changeover of 100:0/20:80 allows simultaneous use of a monitor.



Manual nosepieces

A variety of manual control nosepieces are available to suit all needs.

	Brightfield	Darkfield	DIC		
C-N6	0	_	_		
L-NBD5	0	0	_		
L-NU5	0	0	0		

: Supported -: Not supported

New light source for EPI illuminators

A newly designed compact LED EPI lamphouse for brightfield, darkfield, and DIC observations has been added to the existing lineup.

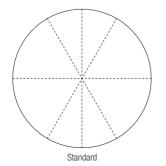


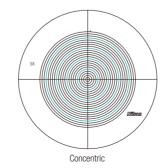
Templates

The following dedicated templates are available to facilitate profile comparison and measurements. Templates are designed for 3x objectives.

- Standard angle templates (standard)
- Concentric (diameter 0.2-4.6)*

*Cannot be attached to monocular type

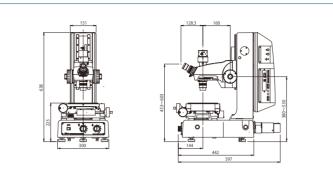




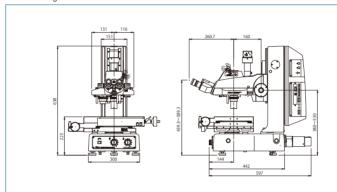
Dimensional Diagram

Note: Dimensions will vary, depending on which stage and eyepiece tube are used.

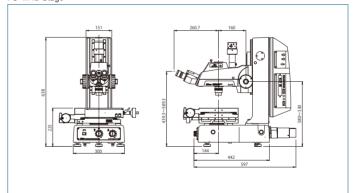
MM-400/M PS 2x2B Stage



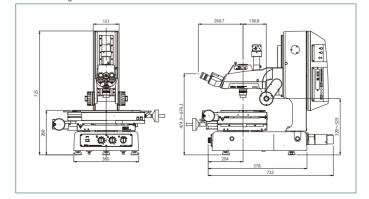
MM-400LV PS 6x4B Stage



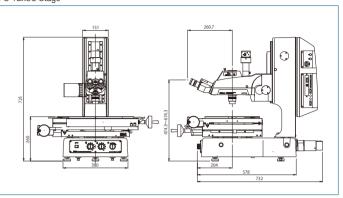
MM-400/L PS 4x4B Stage



MM-800/L PS 10x6B Stage

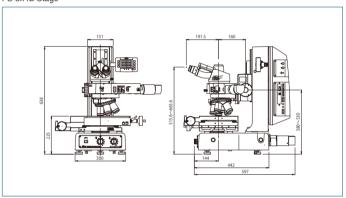


MM-800/LM PS 12x8C Stage

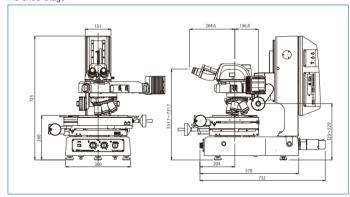


Unit: mm

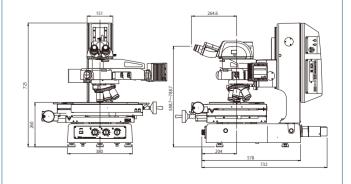
MM-400/LUFA PS 6x4B Stage



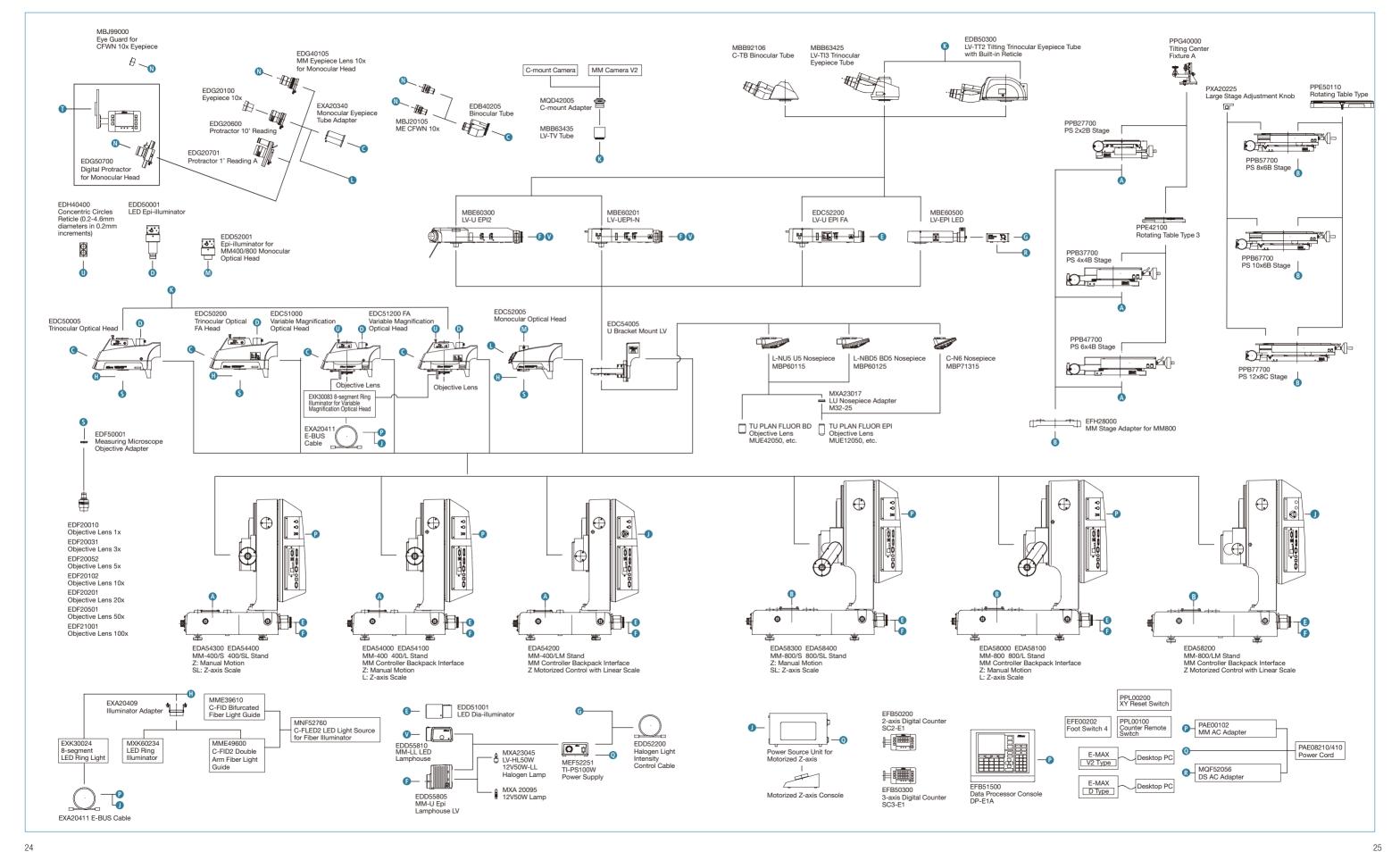
MM-800/LU PS 8x6B Stage



MM-800/LMU PS 12x8C Stage



MM-400/800 System Diagram



Suggested Configuration Chart

MM-Type

		Model	MM-400/S	MM-400	MM-400/L	MM-400/SL	MM-400/LM	MM-800/S	MM-800	MM-800/SL	MM-800/L	MM-800/LI
		Z-axis Motion	Manual	Manual	Manual	Manual	Motorized	Manual	Manual	Manual	Manual	Motorize
		Z-axis Scale	No	No	Yes	Yes	Yes	No	No	Yes	Yes	Yes
		MM Controller Backpack Interface	PS 4x4B	Yes PS 2x2B	Yes PS 6x4B	No PS 6x4B	Yes PS 6x4B	No PS 8x6B	Yes PS 10x6B	No PS 10x6B	Yes PS 12x8C	Yes PS 12x80
		Stage Head	Trinocular	Monocular	Trinocular	Trinocular	Trinocular	Trinocular	Trinocular	FA	Trinocular	FA 12X60
		Illuminators	-	-	Fiber Ring	-	8-seg. LED	-	White LED	-	8-seg. LED	8-seg. LEI
	Product Code	Data Processors	-	_	DP-E1A	_	Ring E-MAX V2	_	Ring DP-E1A	_	Ring E-MAX V2	Ring E-MAX V
	EDA54000	MM-400 Stand		/	DF-LIA		L-IVIAX VZ		DF-LIA	_	L-IVIAN VZ	L-IVIAA V
	EDA54100	MM-400/L Stand		_	1							
	EDA54200	MM-400/LM Stand			_ •		1					
ō	EDA54300	MM-400/S Stand	1									
Main Body Stand	EDA54400	MM-400/SL Stand				1						
dy S	EDA58000	MM-800 Stand							1			
Вос	EDA58100	MM-800/L Stand									1	
ain	EDA58200	MM-800/LM Stand										1
Σ	EDA58400	MM-800/SL Stand								1		
	EDA58300	MM-800/S Stand						1				
	PAE00102	MM AC Adapter	1	/	✓ 2pcs	1		1	✓ 2pcs	1	1	
	PAE08210/410		1	1	✓ 2pcs	1	1	1	√2pcs	1	1	1
	EDC52005	Monocular Optical Head		1								
	EDG40105	MM Eyepiece Lens 10x for Monocular Head		1								
	EDC50005	Trinocular Optical Head	1		1	1	1	1	1		1	
_	EDC50200	Trinocular Optical FA Head			-	•		•		1		1
Optical Head and Eyepiece Tube/ Lenses Illuminators	EDB40205	Binocular Tube	1		1	1	1	1	1	1	/	1
₽	MBJ20105	CFWN 10x Eyepiece (2pcs)	1		1	1	1	1	1	1	1	1
iec	EDD51001	LED Dia-illuminator	1	1	1	1	1	1	1	1	1	1
yek ina	EDD50001	LED Epi-illuminator	1		1	1	1	1	1	1	1	1
Head and Eyepiece enses Illuminators	EDD52001	Epi-illuminator for MM400/800		1								
a ar		Monocular Optical Head										
leac	EXK30024	8-segment LED Ring Light (100-240V)					1				/	1
a Le	EXA20411 PAE08210/410	E-BUS Cable			1		1		1		1	<i>J</i>
otic	EXA20409	Power Cable Illuminator Adapter			1		/		/		/	V
ō	MME39610	C-FIR Ring Fiber Illuminator Guide			1				, ,			
		C-FLED2 LED Light Source for Fiber										
	MNF52760	Illuminator			1							
	MXK60234	LED Ring Illuminator (100-240V) (ESD Type only)							1			
s ve	EDF20031	Objective Lens 3x	1	1	1	1	1	1	1	1	1	1
bjectiv Lenses	EDF20102	Objective Lens 10x								✓		1
Objective Lenses	EDF50001	Measuring Microscope Objective Adapter	1	1	1	1	1	1	1	√2pcs	/	√2pcs
_	PPB27700	PS 2x2B Stage		1								
es	PPB37700	PS 4x4B Stage	1	•								
apl	PPB47700	PS 6x4B Stage	-		1	1	1					
Rotating Tables	PPB57700	PS 8x6B Stage						1				
atir	PPB67700	PS 10x6B Stage							1	1		
Rot	PPB77700	PS 12x8C Stage									1	1
Stages and I	EFH28000	MM Stage Adapter for MM800 (PS 6x4B or smaller)										
iges	PXA20225	Large Stage Adjustment Knob						1	1	1	1	1
Sta	PPE42100	Rotating Table Type 3			1	1	1					
	PPE50110	Rotating Table Type 4						1	1	1		
	EFB50200	2-axis Digital Counter SC2-E1		1					1			
ter	EFB50300	3-axis Digital Counter SC3-E1			1		1				1	1
	EFB51500	Data Processor Console DP-E1A			1		/		√			
rin	PXA20218	SC-213 Z-signal Cable				✓				/		
Jd P	PPL00200	XY Reset Switch		1					,			
n ar	EFE00202	Foot Switch 4 Thermal Printer Model SP700 II			1		1		1		1	1
ten	EXK30314 EXA20478	9-25 Pins RS-232C Cross Cable (2m)			1				1			
Sys	EXA20478 EXK30105	Printer Paper							-			
Data Processing System and Printer	PAE08210/410				1				1			
ess	EDF11000	Data Processing Software E-MAX			V		/		V		1	1
Proc	EXA20371	E-MAX Calibration Plate					1				/	1
ta	EDE50100	MM Camera V2					1				/	1
Da	EDE50110	MM Camera V2 Cable					/				1	1
	MBB63435	LV-TV Tube					1				1	1
	MQD42005	C-mount Adapter					1	1	1		1	/

[•] MM Cable for Simultaneous Use (PXA20224) is required for simultaneous use of Foot Switch and [RESET/SEND] buttons.

U-Type

U-Typ	oe										
		Model	MM-400/U	MM-400/LU	MM-400/LMU	MM-800/SU	MM-800/LU	MM-800/SLU	MM-800/LMU	MM-800/LMU	MM-800/SLU
		Z-axis Motion	Manual	Manual	Motorized	Manual	Manual	Manual	Motorized	Manual	Manual
		Z-axis Scale	No	Yes	Yes	No	Yes	Yes	Yes	Yes	No
		MM Controller Backpack Interface	Yes	Yes	Yes	No	Yes	No	Yes	Yes	No
		Stage	PS 4x4B	PS 4x4B	PS 6x4B	PS 8x6B	PS 12x8C	PS 10x6B	PS 12x8C	PS 12x8C	PS 10x6B
		Head	C-TB	TT2	TI3	TI3	TT2	TT2	TT2	TT2	TI3
		Illuminator	LV-EPI LED	LV-U EPI FA	LV-U EPI2	LV-U EPI	LV-U EPI FA	LV-U EPI FA	LV-U EPI FA	LV-U EPI2	LV-U EPI FA
		Illuminators	-	E-MAX V2	E-MAX V2	-	E-MAX V2	-	E-MAX V2	E-MAX V2	-
	Product Code	Data Processors	BF	BD-DIC	BD-DIC-FL	BF	BD-DIC	BD	BD-DIC	BD-DIC-FL	BF
	EDA54000	MM-400 Stand	1								
De la	EDA54100	MM-400/L Stand		1							
et a	EDA54200	MM-400/LM Stand			1						
Š	EDA54400	MM-400/SL Stand									
- pr	EDA58000	MM-800 Stand									
, U	EDA58100	MM-800/L Stand					1				
Main Body Stand, U-bracket and Illuminator	EDA58200	MM-800/LM Stand							/	/	
St.	EDA58400	MM-800/SL Stand						1			1
od	EDA58300	MM-800/S Stand				/	1				
n B	PAE00102	MM AC Adapter Power Cable	1	✓		1	/	1			/
Za:	PAE08210/410 EDC54005	U Bracket Mount LV	1	1	1	1	1	1	1	/	1
_	EDC54005 EDD51001		1		1	1				1	
	PPB37700	LED Dia-illuminator (used for U-FA as Epi-illuminator)	1	✓ 2pcs	,		✓ 2pcs	✓ 2pcs	✓ 2pcs		✓ 2pcs
ple	PPB47700	PS 4x4B Stage PS 6x4B Stage	,		1						
J Ta	PPB57700	PS 8x6B Stage			,	/					
i.	PPB67700	PS 10x6B Stage						/			/
Rotating Tables	PPB77700	PS 12x8C Stage					/		/	/	-
ĕ	EFH28000	MM Stage Adapter for MM800 (PS 6x4B or smaller)									
Stages and	PXA20225	Large Stage Adjustment Knob				/	/	1	/	/	1
ges	PPE42100	Rotating Table Type 3		/				•			
Staç	PPE50110	Rotating Table Type 4		·				1			
	EFB50200	2-axis Digital Counter SC2-E1	/								
pue	EFB50300	3-axis Digital Counter SC3-E1	-	/	1		/		/	/	
E	PXA20218	SC-213 Z-signal Cable			-			/		-	/
/ste	EFE00202	Foot Switch 4		1	1		1		1	/	
g Sy	EDF11000	Data Processing Software E-MAX		1	1		1		1	1	
ri Si	EXA20371	E-MAX Calibration Plate		1	1		1		1	1	
P Ces	EDE50100	MM Camera V2		1	1		/		1	/	
Data Processing System and Printer	EDE50110	MM Camera V2 Cable		1	1		1		1	1	
ata	MBB63435	LV-TV Tube		1	1		1		/	/	
Δ	MQD42005	C-mount Adapter		1	1		1		1	1	
ors	MBE60500	LV-EPI LED	1								
atc	MQF52056	DS AC Adapter 2	1								
<u>=</u>	PAE08210/410	Power Cable	1								
U-Epi Illuminators	MBE60201	LV-U EPI (BF DF DIC)				1					
<u>.</u>	EDC52200	LV-U EPI FA		1			1	1	1		1
	MBE60300	LV-U EPI2 (BF DF DIC FL)			1					1	
Sources	MBN66750	YM-NCB25 NCB11			1	1				1	
'n	MBN66760	YM-ND25 ND4/ND16			1	1				1	
÷ S	EDD55805	MM-U Epi Lamphouse LV			1	1				1	
įė	EDD55810	MM-LL LED Lamphouse			1	1				1	
둳	EDD52200	Halogen Light Intensity Control Cable	1		1	1				1	
sal	MXA23045	LV-HL50W 12V50W-LL Halogen Lamp			1	1				1	
Filters and Light	MEF52251	TI-PS100W Power Supply (100-240V)			1	/				/	
iI.	PAE08210/410	Power Cable			1	✓				1	
Tubes and Eyepiece Lenses	MBB92106	C-TB Binocular Tube	/								
Eye	MBB63425	LV-TI3 Trinocular Eyepiece Tube		✓ 2pcs	1	✓				,	/
and	EDB50300	LV-TT2 Trinocular Tube with Built-in Reticle		/			/	/	/	/	
npes	MAK10110	CFI 10x Eyepiece CFI 10x CM Eyepiece with Crosshairs	1	/	1	1					1
= 0	MAK12105 MBP60115	L-NU5 U5 Nosepiece ESD	· ·	1	1	✓	1		1		/
Revolving Nosepiece	MBP60125	L-NBD5 BD5 Nosepiece		7	V			1	7		
evo Vose	MBP71316	C-N6 Nosepiece (up to 5 objective lenses)	1			/		,			1
	MUE12050	TU PLAN FLUOR EPI 5x	1			1					/
Objective Lenses and Accessories	MUE12100	TU PLAN FLUOR EPI 10x	/			✓ ✓					/
	MUE21200	TU PLAN EPI ELWD 20xA	1			/					/
	MUE21500	TU PLAN EPI ELWD 50xA	1			/					/
	MUE42050	TU PLAN FLUOR BD 5x		/	1		/	1	/	/	
	MUE42100	TU PLAN FLUOR BD 10x		1	1		/	/	/	/	
	MUE61200	TU PLAN BD ELWD 20x		/	/		/	/	/	/	
	MUE61500	TU PLAN BD ELWD 50x		/	1		/	/	/	/	
Ē	MUE61900	TU PLAN BD ELWD 100x		/	/		/	/	/	/	
tive	MBP60170	L2-DIC DIC Prism for Eclipse Microscopes		/	/		/		1	/	
jec	MBN66923	LV-PO Polarizer for LV-U EPI2 (MBE60200)		/	1		/		1	/	
8	MBN66922	L-AN Analyzer for LV-U EPI2 (MBE60200)			1					1	
	MBN66921	YM-PO Polarizer for LV-U EPI FA (EDC52200)		/			/		1		

27

CLASS 1 LED PRODUCT

8-segment LED Ring Light is a Class 2 LED Product

CAUTION - CLASS 2 LED RADIATION DO NOT STARE INTO THE BEAM

ISO/IEC 17025 Certified

Nikon Corporation Industrial Metrology Business Unit is certified as an ISO/IEC 17025 accredited calibration laboratory for measuring microscopes and measuring projectors (profile projectors) by the Japan Accreditation Board for Conformity Assessment.

(ISO/IEC 17025: International standard, which specifies the general requirements to ensure that a laboratory is competent to carry out specific tests and/or calibrations)

Date of Initial accreditation:	September 8, 2006			
Scope of accreditation:	Measuring microscopes			
Accredited section:	Industrial Metrology Business Unit			
Calibration site:	Customer's laboratory (field service)			
Expanded Uncertainty:	X/Y-axis indication accuracy of measuring microscopes Linear scale up to 300 mm: $(0.70 + 5.0 \times 10^{-3} \times L) \mu m$			

Specifications and equipment are subject to change without any notice or obligation on the part of the manufacturer. September 2021 ©2003-21 NIKON CORPORATION



WARNING

TO ENSURE CORRECT USAGE, READ THE CORRESPONDING MANUALS CAREFULLY BEFORE USING YOUR EQUIPMENT.

N.B. Export of the products' in this catalog is controlled under the Japanese Foreign Exchange and Foreign Trade Law. Appropriate export procedure shall be required in case of export from Japan. *Products: Hardware and its technical information (including software

Company names and product names appearing in this brochure are their registered trademarks or trademarks.



NIKON CORPORATION

Shinagawa Intercity Tower C, 2-15-3, Konan, Minato-ku, Tokyo 108-6290, Japan phone: +81-3-6433-3703 fax: +81-3-6433-3784

https://www.nikon.com/products/industrial-metrology/

NIKON METROLOGY EUROPE NV

Interleuvenlaan 86 B-3001 Leuven, Belgium phone: +32-16-74-01-00 fax: +32-16-74-01-03 Email: Sales.Europe.NM@nikon.com http://www.nikonmetrology.com/en-gb

NIKON METROLOGY UK LTD.

LINITED KINGDOM phone: +44-1332-811-349 fax: +44-1332-639-881 E-mail: Sales.UK.NM@nikon.com

NIKON METROLOGY SARL

FRANCE phone: +33-1-60-86-09-76 fax: +33-1-60-86-57-35 E-mail: Sales.France.NM@nikon.com

NIKON METROLOGY GMBH

GERMANY phone: +49-211-45-44-69-51 E-mail: Sales.Germany.NM@nikon.com

NIKON INSTRUMENTS S.p.A.

ITALY phone: +39-055-300-96-01 fax: +39-055-30-09-93

NIKON METROLOGY, INC.

12701 Grand River Avenue, Brighton, MI 48116 U.S.A. phone: +1-810-220-4360 fax: +1-810-220-4300 E-mail: Sales.NM-US@nikon.com

http://www.nikonmetrology.com/en-us

NIKON METROLOGY - MÉXICO MEXICO phone: +52 (442) 688 5067

E-mail: Sales.NM-MX@nikon.com

NIKON INSTRUMENTS (SHANGHAI) CO., LTD.

CHINA (Shanghai branch) phone: +86-21-6841-2050 fax: +86-21-6841-2060 (Beijing branch) phone: +86-10-5831-2028 fax: +86-10-5831-2026 (Guangzhou branch) phone: +86-20-3882-0551 fax: +86-20-3882-0580

NIKON INSTRUMENTS KOREA CO., LTD.

KOREA phone: +82-2-2186-8400 fax: +82-2-555-4415

NIKON SINGAPORE PTE LTD.

SINGAPORE phone: +65-6559-3651 fax: +65-6559-3668

NSG.Industrial-sales@nikon.com

ISO 14001 Certified for NIKON CORPORATION

ISO 9001 Certified for NIKON CORPORATION **Industrial Metrology Business Unit**

PT. NIKON INDONESIA

INDONESIA phone: +62-267-864-3949 fax: +62-267-864-3950

PTN.Instruments@nikon.com

NIKON SALES (THAILAND) CO., LTD. THAILAND phone: +66-2633-5100 fax: +66-2633-5191

This brochure is printed on recycled paper made from 40% used material.