

SURFCOM FLEX

Dedicated catalog is available.



- Easy to carry by compact design.
- Use anywhere.
- Output quickly by built-in printer.



 Large color LCD that is easy to recognize on-site enables intuitive operation.

Flexible Any measurement

- Tracing drivers selectable in accordance with the workpiece makes it possible to flexibly perform tasks ranging from skid measurement to high accuracy waviness measurement.
- Tracing drivers used for our existing machines can be replaced for FLEX*.
- *Tracing driver for HANDYSURF E-35A/B, E-40A, E-45A and S130A.

Select Tracing Driver According with Workpiece

Tracing driver automatic connection check function

FLEX automatically recognizes a tracing driver model. As a machine is turned on, it recognizes a model of a tracing driver connecting to the machine. A message is displayed when a machine connects a tracing driver which is different from a previous use.

Automatic connection check of tracing driver and cable

FLEX chooses several kinds of tracing drivers flexibly. This function automatically recognizes a combination of a tracing driver and a connecting cable even when the combination is not correct.



SURFCOM FLEX-50A

Small genuine type

Model combination with small genuine type 50 mm tracing driver of S130A. Small tracing driver, available skidless measurement and waviness measurement. Achieve class highest straightness accuracy 0.3 µm/50 mm. Easy leveling adjustment by measurement support function.

- •Measurement method: Skid/Skidless measurement
- •Measurement range: X-axis 50 mm (Tracing driver)
- Measurement speed: 0.15 mm/s to 1.5 mm/s

SURFCOM FLEX-35B Standard type



Model combination with standard tracing driver.

Measurement in any orientation; flat, vertical, tilt and ceiling surface.

- Measurement method: Skid Measurement
- •Measurement range: X-axis 12.5 mm
- •Measurement speed: 0.6 mm/s



SURFCOM FLEX-40A

Retraction type



Model combination with retraction type tracing driver.

Pickup retract at the stand by or the end of measurement to protect the stylus and pickup against the damage.

It is available for a built-in detector in an

It is available for a built-in detector in an automated equipment.

- Measurement method: skid measurement
- Measurement range: X-axis 12.5 mm (Tracing driver)
- Measurement speed: 0.6 mm/s



SURFCOM FLEX-45A

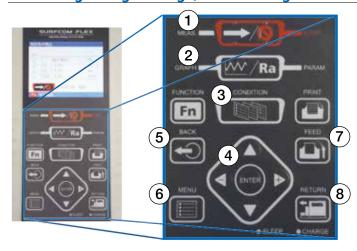
Horizontal tracing type

Model combination with horizontal tracing type tracing driver. This type is suitable to measure narrow surface like pin and journal of crankshaft.

- Measurement method: Skid measurement
- •Measurement range: X-axis 4 mm
- Measurement speed: 0.6 mm/s

SURFCOM FLEX

Small & Lightweight Design, Potable Roughness Analysis Data Processor with Built-in Printer



Operate in One Hand

Arrange 3 frequently used keys at upper side of operation panel

MEAS./STOP : Start/Stop measuring
 GRAPH/PARAM : Display graph/Parameter
 CONDITION : Measurement condition setting

Arrange other keys at bottom of operation panel

4 Up/down/left/right · ENTER :

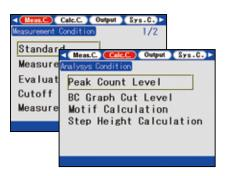
Move/Select condition selection items

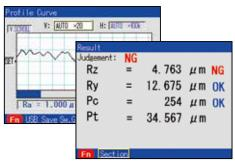
BACK : Return upper menuMENU : Setting menu displayPRINT/FEED : Print/Feed

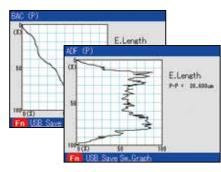
® RETURN : Start/stop (stop if pressed during returning)

returning tracing driver

3.5-inch Color LCD Shows Measuring Result and Condition Clearly








Menu screen for measuring and analysis condition

Curve and parameter of measurement result

Graph of measurement result (BAC and ADF)

Correspond USB Memory and USB Data Communication



Mini USB connector is equipped with SURFCOM FLEX and able to connect with PC. The data can be sent to PC and various analyses are available with ACCTee and TiMS.



Operability

Simple operation in hand enhances operability at a shop floor. It is easy to complete a measurement with only three touches of buttons.

A strap, standard accessory, can be attached either on right or left side.



Portable Surface Texture Measuring Instruments

SURFCOM FLEX-35B, 40A, 45A



Standard type for on-site measuring

 Powerful functions in a compact design.

 Selectable roughness pickups, tip radius 2 µm or 5 µm.

Max. measuring length 12.5 mm





Detector retracting type during standby and after a measurement

- Reduces damages of probe and pickup.
- Supports use of pickup with automated devices built-in.
- •Selectable roughness pickups, tip radius 2 µm or 5 µm.

Retraction volume 1.5 mm Max. measuring length 12.5 mm







Tight location type for crankshaft pins, journals, etc.

 Allows highly efficient axial direction measuring using horizontal tracing for a tight location which is difficult to accomplish by conventional measurement.

Max. measuring length 4.0 mm Measuring speed $0.6 \, \text{mm/s}$



driver and height gage Optional post mount (E-CS-S26A) and height gage adapter (E-WJ-S93A) are required.

Sample combination of a tracing

SURFCOM FLEX-50A

Skidless and the highest straightness accuracy of 0.3 µm/50 mm in its class!!

- •Model combination with small genuine type 50 mm tracing driver of S130A.
- Easy leveling adjustment by tilting correction function.
- Combination with a compact measuring stand available
- •as stand-mounted measuring instrument.

*Measurement of level difference is also possible



50 mm tracing driver

- •Max. measuring length: 50 mm
- Measuring speed: 0.15 mm/s to 1.5 mm/s
- Pickup vertical movement range: -5 to 45 mm



Sample skidless measurement

Skidless measurements enable authentic roughness measurements.



Sample combination with a compact measuring stand (option).

Compact measuring stand specifications

- Measuring height: 0 to about 200mm
- Driver mounting plate: 360° arbitrary rotation
- •Dimensions: 410(W) × 200(D) × 413(H) mm
- Weight: about 18 kg

SURFCOM FLEX

SURFCOM FLEX-35B,40A,45A,50A

Specifications

			SURFCOM FLEX					
Model			-35B		-40A		-45A	
			5 µmR	2 µmR	5 µmR	2 µmR	5 μmR	
Measuring Z-axis direction					±	160 µm		
range	Drive axis		X-direction 12.5 mm Y-direction 4.0 mm					
Resolution	Z-axis direction		0.01 μm/±20 μm to 0.08 μm/±160 μm					
Analysis items	Standards		Complies with JIS-2013/-2001/-1994/-1982, ISO-2009/-1997, DIN-1990, ASME-1995/-2002, CNOMO					
	JIS-2001 Cross section/Roughness measurement		Ra, Pa, Pq, Pt, Rz, Rz.J, Rzmax, Rq, Rp, Rt, R3z, RSm, Pc, AVH, Hmax, Hmin, Pmr, Rmr, Rk, Rpk, Rvk, Mr1, Mr2, Vo, K					
	Parameters Motif		R, Rx, AR, W, Wx, AW, Wte, Mr, Rke, Rpke, Rvke, Mr1, Mr2, Vo, K					
	Evaluation curves		Section profile curve, roughness curve, ISO13565 special roughness curve, roughness motif curve, waviness motif curve, envelope waviness curve					
	Characteristic graph		Bearing area curve (BAC), Amplitude density function (ADF)					
Filter	Cut-off		Gaussian filter, 2RC filter (phase compensation type), 2RC filter (non-phase compensation type)					
	Cut-off	f λc 0.08, 0.25, 0			0.8, 2.5 mm		0.08, 0.25, 0.8 mm	
	values	λs	2.5, 8 µm				2.5 μm	
Evaluation ler	ngth		0.4 mm to 12.5 mm (unit: 0.1 mm)				0.4 mm to 4.0 mm (unit: 0.1 mm)	
Drive speed			0.6 mm/s					
	Movement system		Standa	rd type	Retraction type		Horizontal tracing type	
	Sensing method		Differential inductance					
Pickup	Measuring force		4 mN or less	0.75 mN or less	4 mN or less	0.75 mN or less	4 mN or less	
	Pickup tip	Diameter	5 µmR	2 µmR	5 µmR	2 µmR	5 µmR	
		Angle	90°cone	60°cone	90°cone	60°cone	90°cone	
		Material	Diamond					
	Measuring method		Skid: Sapphire 32 mmR (Tracing direction)					
Data proces-	Display		3.5-inch color LCD (320 × 240 dots) with sleep mode					
	Data	Communication function	Connector for USB memory, Mini USB connector for USB communication (one port each mounted)					
sor unit	output	Printer	Built-in printer: thermal recording paper (roll) Width: 58 mm (Recording width: 48 mm)					
unit	Language		Japanese, English, Chinese, German, French, Italian, Spanish, Portuguese					
Other	Power	Charge	Built-in rechargeable battery (charged with AC adapter), Charging time: 3 hours					
	source	Voltage	AC adapter single-phase AC 100 V to 240 V ±10%					
Other		Power consumption	Approx. 30VA (Approx. 600 times measurements possible per full charge)					
	Dimensions (W × D × H) and weight		Amplifier: 132 mm × 58 mm × 214 mm, approx. 90 g					
Accessories			Reference specimen (E-MC-S24B), AC adapter, strap, recording paper (E-CH-S25A), operation manual, support ware					
			Pickup				Pickup (E-DT-SM39A))	
			Tracing driver (E-RM-S173A) Tracing driver (E-RM-S168A)				Tracing driver (E-RM-S167A)	
			Rear adjustment piece (E-WJ-S64A)				Stand for specimen (E-WJ-S558A) V-type nose piece (E-WJ-S536A)	
			Tracing driver cable (E-SC-S518A)			Tracing driver cable (E-SC-S519A)		

Model			SURFCOM FLEX				
			-50A				
Measuring	Z-axis direction		±400 μm				
range	Drive axis		X-direction 50 mm				
Resolution	Z-axis direction		0.00016 μm/±4 μm to 0.016 μm/±400 μm				
Analysis items	Standard		Complied with JIS-2013/-2001/-1994/-1982, ISO-2009/-1997, DIN-1990, ASME-1995/-2002, CNOMO				
	JIS-2001 Parame- ters	Cross section/Roughness measurement	Ra, Pa, Pq, Pt, Rz, Rz.J, Rzmax, Rq, Rp, Rt, R3z, RSm, Pc, AVH, Hmax, Hmin, Pmr, Rmr, Rk, Rpk, Rvk, Mr1, Mr2, Vo, K				
		Motif	R, Rx, AR, W, Wx, AW, Wte, Mr, Rke, Rpke, Rvke, Mr1, Mr2, Vo, K				
		Waviness measurement	W-a, W-q, W-t, W-p, W-v, W-sm, Wa, Wq, Wt, Wp, Wv, Wsm, Wz, Wmr				
	Evaluation curves		Section profile curve, roughness curve, ISO13565 special roughness curve,				
			roughness motif curve, waviness motif curve, envelope waviness curve,				
			filtered waviness curve, waviness curve				
	Characteristic graph		Bearing area curve (BAC), Amplitude density function (ADF)				
Filter	Cut-off		Gaussian filter, 2RC filter (phase compensation type), 2RC filter (non-phase compensation type)				
	Cut-off	λς	0.08, 0.25, 0.8, 2.5, 8, 25 mm				
	values	λs	0.25, 0.8, 2.5, 8, 25 μm				
Evaluation ler	igth		0.1 mm to 50 mm (unit: 0.1 mm)				
Drive speed			0.15, 0.3, 0.6, 1.5 mm/s (4 speeds)				
	Movement system		General type				
	Sensing method		Differential tranceducer				
	Measuring force		0.75 mN or less				
Pickup	Pickup tip	Diameter	2 μmR				
		Angle	60°cone				
		Material	Diamond				
	Measuring method		Skidless/Skid				
Data processor unit	Display		3.5-inch color LCD (320 × 240 dots) with sleep mode				
	Data	Communication function	Connector for USB memory, Mini USB connector for USB communication (one port each. mounted)				
	output	Printer	Built-in printer: thermal recording paper (roll) Width: 58 mm (Recording width: 48 mm)				
	Language		Japanese, English, Chinese, German, French, Italian, Spanish, Portuguese				
Other	Power source	Charge	Built-in rechargeable battery (charged with AC adapter), Charging time: 3 hours				
		Voltage	AC adapter single-phase AC 100 V to 240 V ±10%				
		Power consumption	Approx. 30VA (Approx. 600 times measurements possible per full charge)				
	Dimensions (W × D × H) and weight		Amplifier: 132 mm × 58 mm × 214 mm, approx. 90 g				
Accessories			Reference specimen (E-MC-S24B), AC adapter, strap, recording paper (E-CH-S25A), operation manual, support ware				
			Pickup (E-DT-SE19A), stylus (DM43801),tracing driver (E-RM-S199A), tracing driver cable (E-SC-S517A)				